



Elvari™ Surface-Mounted Towel Dispenser

Key Features

- High quality and modern style complements other <u>Elvari™ products</u>
- Advanced weld construction
- Pill-shape design
- Concealed BradLock™ magnetic locking system
- Red, low-level indicator

Operation

Towel dispenser holds C-fold or multi-fold towels with integral, easy-feed towel guide liner. BradLock system and magnetic key provide security. a seamless design, and easy access for service. Magnetic lock location is hidden from view behind the Bradley logo.

Capacity

Small Capacity: Approximately 400 folded paper towels **Medium Capacity:** Approximately 500 folded paper towels Large Capacity: Approximately 800 folded paper towels

Guide Specification

Surface-mounted towel dispenser. High quality and style. 20-gauge, 300 series stainless steel in a brushed #3 satin finish. Welded, pill-shape construction. Red, low-level indicator provides notice that refill is needed. Integral, easy-feed towel guide liner. Magnetic locking system and magnetic key included.

Overall Dimensions - Small Capacity:

9-13/16" H x 13-15/16" W x 4" D (214mm x 354mm x 102mm)

Overall Dimensions – Medium Capacity:

16-13/16" H x 13-15/16" W x 4" D (427mm x 354mm x 102mm)

Overall Dimensions – Large Capacity:

24-1/16" H x 13-15/16" W x 4" D (611mm x 354mm x 102mm)

MasterFormat Title: Commercial Toilet Accessories

MasterFormat Number: 10 28 13.13 OmniClass Title: Toilet and Bath Specialties

OmniClass Code: 23.31.25.00

Finishes

Click on any color swatch to view as a larger image.



Satin Stainless



Product Compliance

Complies with

- The Americans with Disabilities Act (ADA)
- ANSI/ICC A117.1 Accessible and Usable Buildings & Facilities



View Latest Version

Consult local and national accessibility codes for proper installation guidelines. Conformity and compliance with local and national codes is the responsibility of the installer.

Model (Mu	st select one)
2B1	Elvari Towel Dispenser
Standard	Selections (Must select one from each category)
Mounting 1	Type (select one)
11	Surface Mounted
Capacity T	ype (select one)
34	Small Capacity ¹
0	Medium Capacity ¹
36	Large Capacity 1

Model available with BradEX® expedited shipping

Orders composed of products indicated as BradEX® will be available to ship in three days after receipt of order at the factory. There is no pricing penalty for this service from Bradley.

Verify all rough-in dimensions prior to installation.

10/31/2023 Page 1 of 2 This information is subject to change without notice. Bradley_Dispenser_2B1-Series

For information on Warranties, Maintenance and BAA/ARRA Compliance, visit our website at: bradleycorp.com/washroom-accessories-products

> © 2023 Bradley P.O. Box 309. Menomonee Falls. WI 53052-0309 800 BRADLEY (800 272 3539) +1 262 251 6000 bradleycorp.com

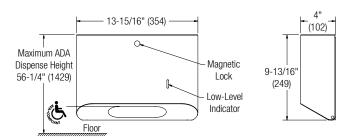




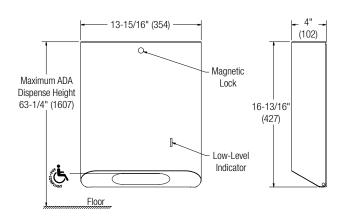


Dimensions (mm)

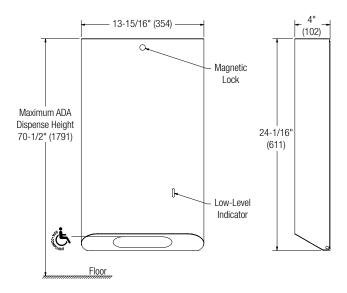
Small Capacity



Medium Capacity



Large Capacity



Orders composed of products indicated as **BradEX**® will be available to ship in three days after receipt of order at the factory. There is no pricing penalty for this service from Bradley.

Verify all rough-in dimensions prior to installation.

Page 2 of 2 10/31/202
This information is subject to change without notice.
Bradley_Dispenser_2B1-Series

View Latest Version

© 2023 Bradley
P.O. Box 309, Menomonee Falls, WI 53052-0309
800 BRADLEY (800 272 3539) +1 262 251 6000
bradleycorp.com