



Recommended for very high traffic areas.

Standard Model 2922-287300 (aluminum - white) **Brade**x®

Standard Model 2922-287400 (stainless steel - satin finish) **Brade**x®

## **Product Materials**

2922-2873 COVER: die-cast aluminum finished with white epoxy paint with Steritouch®

2922-2874 COVER: one-piece stainless steel; satin finish

Cover fixed to the base plate with tamper proof screws.

**ADJUSTABLE MOTOR:** motor is a thermally-protected universal type operating at 23,400 RPM. Adjustable motor control switch has three settings; HI, MED and LOW.

**HEATING ELEMENT:** 400 watt heating element constructed of nichrome wire and protected by an automatic resetting thermal cutoff. Heater can be turned ON or OFF via internal switch.

**SENSOR OPERATION:** Automatic infrared sensor with a 3 second run-on time and a 30 second vandal shut-off.

BASE PLATE: Aluminum with four mounting holes and a .88" knockout.

### Installation

Verify all rough-in dimensions prior to installation. Hand dryers require a dedicated 15 amp circuit and must be properly grounded. GFI Circuit protection is recommended. One side of dryer should be mounted to a stud. For proper mounting heights, see installation manual.

# **Operation**

Place hands 3"—6" below nozzle to activate air flow. Dryer will stop after hands are removed from air flow.

Description	on Part Number	
Recess Kit	P10-749	



## **Guide Specification**

Surface-mounted hand dryer shall have a white cast aluminum cover with epoxy paint (2922-2873) or stainless steel cover with satin finish (2922-2874). All internal air flow paths shall incorporate SteriTouch antimicrobial technology. Hand dryer shall include aluminum base plate, adjustable universal type motor and infrared sensor. Dryer shall operate at 73 - 85 dB while delivering 78-100 CFM air at a velocity of 250 - 265 MPH or 22,000 - 23,320 LFM. Dryer shall produce air at 110 - 140°F. Dryer shall have total power of 400 - 1200 watts with a consumption of 3.3 - 10.0 A.

Overall dimensions: 12.5"H x 9.3"W x 7.6"D (319mm x 236mm x 192mm).

(31911111 X 23011111 X 1921111

Weight: Aluminum - 11.6 lb (5.2 kg) Stainless Steel - 14.2 lb (6.4 kg)

# **Product Specifications**

Voltage:	100–120 V	Consumption:	3.3–10.0 A
Nominal power:	400–1200 W	RPM:	23,400
Airflow:	78–100 CFM	Heating element:	400 W
Noise level:	73–85 dB	Airspeed:	250-265 MPH
Frequency:	60 Hz	Insulation:	Grounding required
Temperature:	110°F-140°F (43°C-60°C)	Certificates:	UL 499 / CSA C22.2 (No. 36-08)
Drying time:	10-12 seconds	Mounting:	Surface; not ADA compliant With recess kit*; ADA compliant
Protection level:	IP24		

\*Recess kit sold separately

at the factory. There is no pricing penalty for this service from Bradley.

Page 1 of 2 1/22/2024

Orders composed of products indicated as **Bradex**® will be available to ship in three days after receipt of order

Page 1 of 2 1/22/202
This information is subject to change without notice.
Bradley\_HandDryer\_2922-2873\_2874

© 2024 Bradley

View Latest Version

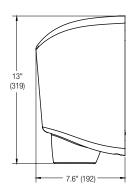
P.O. Box 309, Menomonee Falls, WI 53052-0309

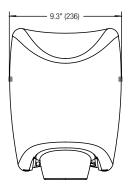
800 BRADLEY (800 272 3539)
+1 262 251 6000
bradleycorp.com

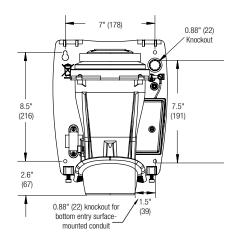


Dimensions (mm)

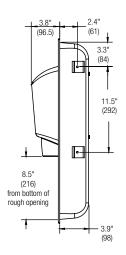
### **Surface Mounted**

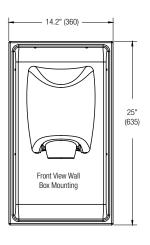


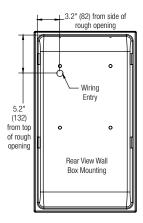




#### **Recess Mounted\***







## **Rough Opening**

137/16" x 241/16"

\*Recess kit sold separately

Orders composed of products indicated as **Bradex**® will be available to ship in three days after receipt of order at the factory. There is no pricing penalty for this service from Bradley.